# UPR: Deadlock-Free Dynamic Network Reconfiguration by Exploiting Channel Dependency Graph Compatibility

Juan-José Crespo, José L. Sánchez, Francisco J. Alfaro-Cortés, José Flich, José Duato

#### Abstract

Deadlock-free dynamic network reconfiguration process is usually studied from the routing algorithm restrictions and resource reservation perspective. The dynamic nature yielded by the transition process from one routing function to another is often managed by restricting resource usage in a static predefined manner, which often limits the supported routing algorithms and/or inactive link patterns, or either requires additional resources such as virtual channels. Exploiting compatibility between routing functions by exploring their associated Channel Dependency Graphs (CDG) can take a great benefit from the dynamic nature of the reconfiguration process. In this paper, we propose a new dynamic reconfiguration process called Upstream Progressive Reconfiguration (UPR). Our algorithm progressively performs dependency addition/removal in a per channel basis relying on the information provided by the CDG while the reconfiguration process takes place. This gives us the opportunity to foresee compatible scenarios where both routing functions coexist, reducing the amount of resource drainage as well as packet injection halting.

#### Index Terms

Interconnection networks, dynamic network reconfiguration, channel dependency graph, deadlock-freedom.

© 2020 IEEE. Personal use of this material is permitted. Permission from IEEE must be obtained for all other uses, in any current or future media, including reprinting/republishing this material for advertising or promotional purposes, creating new collective works, for resale or redistribution to servers or lists, or reuse of any copyrighted component of this work in other works.

Email: {juanjose.gcrespo, jose.sgarcia, fco.alfaro}@uclm.es

<sup>•</sup> Juan-José Crespo, José L. Sánchez and Francisco J. Alfaro-Cortés are with the Departamento de Sistemas Informáticos, Universidad de Castilla-La Mancha, Albacete, Spain.

José Flich and José Duato are with the Departament d'Informàtica de Sistemes i Computadors, Universitat Politècnica de València, Valencia, Spain. Email: {jflich, jduato}@disca.upv.es

## UPR: Deadlock-Free Dynamic Network Reconfiguration by Exploiting Channel Dependency Graph Compatibility

#### **1** INTRODUCTION

H IGH performance communication subsystems (a.k.a. networks) have played a key role during the last two decades. The race towards exascale systems requires the use of a large amount of interconnected computing nodes to be able to perform at a rate of 10<sup>18</sup> operations per second [1]. Additionally, new parallel applications such as intelligence processing and analysis require of high capability supercomputers and large datacenters. As a consequence, high performance interconnection networks must be designed and scaled accordingly.

Besides performance, network energy efficiency has become an important concern. Networks present in exascale systems can consume 10 - 20% of the total system power. Future networks are estimated to consume around 30% of the total supercomputer power budget [2]. Despite the improvements in transmission technology and the use of different signaling techniques, such complex interconnection deployments need to be highly robust and flexible, reflecting the users' needs while reducing performance degradation and energy consumption.

From the performance point of view, adaptive routing algorithms may provide the required flexibility for an efficient use of network resources. On the other hand, the energy efficiency issue is addressed by existing proposals through *power-aware* network techniques, which often rely on dynamic link width/frequency, and on/off links [3]. This usually presents a *dichotomy* over these two aspects. Adaptiveness of routing algorithms can be exploited to maximize network performance for a particular network topology and/or application requirements. Besides, it can also be exploited to keep connectivity between sourcedestination pairs while switching on/off links to improve energy efficiency. A balance between these two aspects will depend on network topology state and users' needs.

Network reconfiguration decouples these two aspects. From one point of view, routing algorithm flexibility can be fully exploited to improve network performance. From the other, accounting for disabled links due to *power-aware* network techniques to improve energy efficiency is handled by the reconfiguration process itself while moving from the previous routing function to the desired one. Hence, network reconfiguration allows the network to be able to adapt itself dynamically, reflecting changes affecting its state. During the reconfiguration process, network performance should not experience a degradation that either prevents or interferes to a great extent with users applications.

Challenges arise for the reconfiguration process to be carried out successfully regarding deadlock scenarios. Network deadlock principles have been studied to a great extent by previous theories [4], [5]. Briefly, a deadlock state is reached if packets cannot be routed due to a circular hold-and-wait dependency on network resources (such as storage buffers). Reaching a deadlocked state has severe consequences regarding network availability and performance, which may render the system unusable unless some action is taken.

Due to the dynamic nature of the reconfiguration process, residual dependencies activated by packets routed under a previous routing function may interact with dependencies from packets following a different routing function imposed by the reconfiguration process. This interaction can lead to reconfiguration-induced deadlock as long as packets under the influence of multiple routing functions remain undelivered, even if the routing functions themselves are deadlock-free. Theoretical support for reconfigurationinduced deadlock, characterizing this scenario, was provided by Duato's theory [6].

Deadlock-free network reconfiguration techniques can be classified in two broad categories. In *static reconfiguration*, packet injection into the network is halted while network resources are drained of packets routed according to the old routing function. Then, packet injection is resumed under the new routing function [7], [8], [9]. These techniques, however, suffer from high packet latencies and significant packet dropping specially when link deactivation is performed.

On the other hand, *dynamic reconfiguration* schemes allow transmission of packets following both the old and the new routing function. While reducing the amount of dropped packets and packet latency, these techniques must be devised to avoid reconfiguration-induced deadlock discussed earlier, which usually leads to more sophisticated algorithms [10], [11], [12], [13], [14], [15].

In this paper we present a new dynamic reconfiguration scheme based on the application of Lysne's methodology for developing deadlock-free dynamic network reconfiguration processes [16]. We call this new scheme *Upstream Progressive Reconfiguration* (UPR). Our scheme is able to perform the reconfiguration process in a topology-agnostic manner. Moreover, it does not require additional resources such as virtual channels or separate escape paths. Among its features, UPR reduces the amount of channels which have to be drained of packets and it performs selective injection halting between communication node pairs if necessary. Thus, injection could be halted for a period as short as possible for a subset of source-destination pairs in order to prevent reconfiguration-induced deadlocks.

According to the obtained results, UPR effectively exploits compatibility between the considered routing functions reducing the amount of channels requiring packet drainage down to only 14% of the total amount of channels available in the network in some scenarios. Depending on

the compatibility yielded between the old and the new routing functions, packet injection *selective halting* can be completely avoided. In other words, communication between all pairs of processing nodes is allowed during the reconfiguration process. Results unveil the potential of UPR to be used with adaptive routing algorithms and *power-aware* techniques.

The rest of this paper is organized as follows. Section 2 provides the base theoretical concepts and notation formalisms consistent with Duato's theory [6] and Lysne's methodology [16]. Section 3 gives a further description of existing dynamic reconfiguration schemes. In Section 4 we describe the UPR scheme proposed. Following, Sections 5 and 6 provide an exploratory analysis applying our scheme along some concluding remarks. Finally, Section 7 lays out possible improvements to our proposal as well as ongoing research and future work.

#### 2 BACKGROUND

The reconfiguration process presented in this article relies on Duato's Theory for Deadlock-free Dynamic Network Reconfiguration [6] and follows Lysne's Methodology for Developing Deadlock-Free Dynamic Network Reconfiguration Processes [16].

One of the main properties of a dynamic reconfiguration process is that reconfiguration usually follows a partial order among different switching elements (a.k.a. routers). In other words, due to the asynchronous operation of routers, it is not feasible to update the routing information of all at once, specially for large systems requiring lots of these elements in a distributed environment.

This behavior is represented as a series of update steps performed locally at each router by following a partial order with respect to other steps being finished at different routers. In order to lay this clearly we have included some well-known definitions which will be used later.

- **Definition 1.** An interconnection network I is a strongly connected directed multigraph, denoted by I = G(N, C), where N is the vertex set representing the processing element nodes P and the set of router nodes RT such that  $N = P \cup RT$ . C is the arc set representing the channels (and virtual channels) which is composed of three disjoint non-empty subsets  $C_N = \{c_i : Src_C(c_i), Dst_C(c_i) \in RT\}$ ,  $C_I = \{c_i : Src_C(c_i) \in P\}$  and  $Dst_C(c_i) \in RT\}$ , and  $C_D = \{c_i : Src_C(c_i) \in RT\}$  and  $Dst_C(c_i) \in P\}$  such that  $C = C_I \cup C_N \cup C_D$ ,  $C_{IN} = C_I \cup C_N$ , and  $C_{ND} = C_N \cup C_D$ . Here,  $Src_C(c_i)$  and  $Dst_C(c_i)$  represent the source and destination node of channel  $c_i$  respectively.
- **Definition 2.** A routing function  $R : C_{IN} \times P \to \mathcal{P}(C_{ND})$ which returns the alternative output channels to send a packet whose head flit is at the head of current channel  $c_c \in C_{IN}$  willing to reach node  $n_d \in P$ . Therefore,  $R(c_c, n_d) = \{c_1, c_2, ..., c_m\}$  where  $c_1, ..., c_m \in C_{ND}$  are the candidate channels for the packet's head flit to be forwarded.
- **Definition 3.** For any given routing function R and channel  $c \in C$ , the *local routing function* at channel c is denoted

2

as  $Local_{R\{c\}}(d) : P \to \mathcal{P}(C)$  such that  $\forall c \in C, \forall d \in P$ , and  $\forall c' \in C, c' \in Local_{R\{c\}}(d)$  if an only if  $c' \in R(c, d)$ .

- Definition 4. A reconfiguration process RP is defined as the progressive upgrade of an initial routing function  $R_0$  to another one  $R_k$  in k partially synchronized steps across channels  $(k \ge 1)$ . Each of these steps (performed locally at each router) is made of a condition and an operation:  $step_i = \langle cond_i, oper_i \rangle$ . The condition,  $cond_i$ , is a predicate on the state of the local configuration at the router, while the operation,  $oper_i$ , indicates what change to make at  $step_i$  to the local routing function at channel c so as to migrate from  $Local_{R_{i-1}\{c\}}$  to  $Local_{R_i\{c\}}$ . A partial order  $order_i$  : $\prec_i$  is defined on channels to synchronize steps across them. Thus, to carry out  $step_i$ at any given channel, it has to wait until all channels preceding it have started (possibly finished) with *oper*<sub>i</sub>. If  $order_i$  is satisfied,  $cond_i$  is checked. In addition, if  $cond_i$  is satisfied, it starts updating its local routing function and informs channels following it in  $order_i$  that it has started updating.
- **Definition 5.** The *channel dependency graph* CDG of a routing function R defined on interconnection network I is a directed graph CDG = (C, A), where the vertex set C corresponds to the set of channels in I, and the arc set A consists of pairs of channels  $(c_i, c_j), c_i, c_j \in C$  such that, according to R, there is a direct dependency from  $c_i$  to  $c_j$ .
- **Definition 6.** The target channel dependency graph TCDG of a routing function R is a directed multi-graph  $TCDG_R = (C, D)$ , where the vertex set C corresponds to the set of channels in I, and the arc set D consists of tuples  $(c_i, c_j, t) : c_i, c_j \in C, t \in P$ , such that, according to R, there is a direct dependency from channel  $c_i$  to  $c_j$  for a given target node t.
- **Definition 7.** The set of outgoing dependencies  $D^+ : C \to D$ for a given channel  $c_i$  in TCDG is the set of dependencies with source channel  $c_i$ . Therefore,  $D^+(c_i) = \{(c_i, c_j, t) \in D, \forall c_j \in C \text{ and } \forall t \in P\}.$
- **Definition 8.** Let  $T^+(c_i)$  be the set of *outgoing targets* provided by dependencies in  $D^+(c_i)$  for channel  $c_i$  in TCDG. Hence,  $T^+(c_i) = \{t : \forall (c_i, c_j, t) \in D^+(c_i)\}.$
- **Definition 9.** The set of *incoming dependencies*  $D^- : C \to D$ for a given channel  $c_i$  in TCDG is the set of dependencies with destination channel  $c_i$ . Therefore,  $D^-(c_i) = \{(c_i, c_i, t) \in D, \forall c_i \in C \text{ and } \forall t \in P\}$
- **Definition 10.** Let  $T^-(c_i)$  be the set of *incoming targets* provided by dependencies in  $D^-(c_i)$  for channel  $c_i$  in TCDG. Hence,  $T^-(c_i) = \{t : \forall (c_j, c_i, t) \in D^-(c_i)\}.$

For the following definitions, we will make use of the local routing functions  $Local_{R\{c\}}$  from Definition 3. Notice that the prevailing routing function across all channels  $R_P$  is unique. Besides  $R_P$  is given by the composition  $(\odot)$  of all local routing functions at each channel at a given moment (i.e.  $R_P = \bigcirc_{c \in C} Local_{R_{Step_C}(c)}\{c\}$ ) as stated in Definition 12 from Duato's theory [6].

**Definition 11.** A local routing function  $Local_{R_b\{c\}}$  is said to be target conforming with respect to  $R_a$  for a given channel

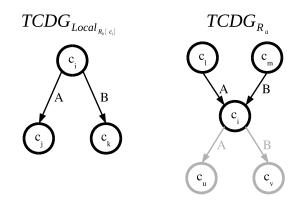


Fig. 1. Target conforming local routing function  $Local_{R_a\{c_i\}}$  for channel  $c_i$  with respect to  $R_a$ . Notice that only the channels involved within their associated TCDG representation are shown.

*c*, if all of the incoming targets supplied by  $R_a$  towards channel *c* (in  $TCDG_{R_a}$ ) are also supplied (outgoing targets) by  $Local_{R_b\{c\}}$  (in  $TCDG_{R_b}$ ) for channel *c*. Using Definition 8:

$$T^{-}_{TCDG_{R_{a}}}(c) \subseteq T^{+}_{TCDG_{R_{b}}}(c) \tag{1}$$

Figure 1 shows an example of a target conforming local routing function. We can see that the local routing function is a target conforming local routing function due to the existence of its output targets within the input targets provided by  $R_a$  towards channel  $c_i$ .

$$T^{-}_{TCDG_{R_a}}(c_i) \subseteq T^{+}_{TCDG_{R_b}}(c_i)$$
$$\{A, B\} \subseteq \{A, B\}$$

Cases will arise where facing with non target conforming local routing function requires to extend  $R_a$  (or  $R_b$ ) by adding routing choices.

**Definition 12.** A routing function extension to a routing function is valid if no deadlock may arise from the addition of new routing choices. The extended version of  $R_a$  is denoted as  $R'_a$  (a.k.a. extended  $R_a$ ).

In the context of a given channel c, the extension of  $R_a$  for channel c results in  $R'_a$  such that new routing choices are added for packets whose head flit is at the head of channel c. Thus,

$$\bigcup_{d \in P} R_a(c,d) \subseteq \bigcup_{d \in P} R'_a(c,d)$$

This also applies for local routing functions at channel *c*:

$$\bigcup_{l \in P} Local_{R_a\{c\}} \subseteq \bigcup_{d \in P} Local_{R'_a\{c\}}$$

**Definition 13.** A routing function reduction  $R''_a$  of a routing function  $R_a$  is valid if the removal of routing choices such that  $\forall c \in C$ ,  $Local_{R''_a\{c\}}$  is target conforming with respect to  $R_a$  according to Definition 11.  $R_a$  can be considered as the extended version of  $R''_a$ . Thus, it can be expressed as  $R_a = (R''_a)'$ . In consequence,  $R_a$  yields

the same properties stated in Definition 12 with respect to  $R''_a$ .

In the context of a given channel c, the reduction of  $R_a$  for channel c results in  $R''_a$  (a.k.a. reduced  $R_a$ ) such that existing routing choices are removed for packets whose head flit is at the head of channel c.

**Definition 14.** Compatible local routing function. A non target conforming local routing function  $Local_{R_b\{c\}}$  with respect to  $R_a$  is said to be compatible with respect to  $R_a$  for a given channel c, if a target conforming local routing function can be found from an extended version of  $R'_b$  at channel c with respect to either  $R_a$  or an extended version  $R'_a$  at channel c.

#### **3 RELATED WORK**

Dynamic reconfiguration schemes can be classified according to multiple aspects. Following the taxonomy presented in [10], two main aspects are taken into account: deadlock avoidance and unroutable packet management.

The schemes presented in this section employ different techniques to avoid reconfiguration-induced deadlocks. We have identified two main strategies:

- DAC: Deadlock avoidance by preventing the creation of cyclic dependencies among network resources during the reconfiguration process.
- DSR: Deadlock avoidance by splitting network resources into two sets and statically reconfiguring those sets in sequence.

There is a third strategy for deadlock avoidance which allows the creation of dependency cycles among network resources during the reconfiguration process, but ensures that these cyclic dependencies do not prevent forward progress of the reconfiguration process. Thus, at some point during the process, these cycles will disappear avoiding permanent deadlocks. Some routing algorithms benefit from this approach [17], but, due to its complexity, existing deadlockfree dynamic reconfiguration proposals do not use this approach.

During the reconfiguration process, packets may reach channel queues not allowed by the current routing function, these packets cannot be routed because the routing function did not expect those packets to be there (a.k.a. unroutable packets). If not handled, they can exhaust network resources leading to performance degradation and possibly deadlock due to permanent dependencies which cannot be removed. Three strategies dealing with unroutable packets are considered in [10]:

- UD: Discard unroutable packets.
- UB: Buffer unroutable packets as long as necessary to allow new routing options to be available for these packets.
- UR: Allow temporary routing options for unroutable packets. These routing options may not be present by the end of the reconfiguration process.

Table 1 presents the aforementioned dynamic reconfiguration schemes according to the previous aspects. PPR [10] is a topology-agnostic reconfiguration scheme which does

TABLE 1 Dynamic Reconfiguration Schemes

	UD	UB	UR
DAC	PPR [10], NetRec [11], OSR [14], OSRLite [15], Lysne's [13], UPR	uDIRECT [18]	UPR
	OSRLite [15], Lysne's [13], UPR	Lysne's [13]	
DSR	Double Scheme [12]		

not halt user traffic and it does not need additional resources (such as virtual channels) to work. Instead, PPR relies on the Up\*/Down\* [8] routing algorithm to configure escape paths. NetRec [11] focuses on permanent node faults. In order to restore connectivity, it builds a tree that spans all immediate neighbors of the faulty node, whilst, packets routed towards the faulty node are discarded.

OSR [14] (and its modified version OSRLite [15]) is aimed to handle fault scenarios as well as any other situation where paths are required to change. It does not need additional resources neither relies on any particular routing algorithm. OSR by design requires drainage of packets using the old routing function at every channel in the network in order to guarantee forward progress of the reconfiguration process. In the event of faults, it performs drainage of unroutable packets by discarding them.

Lysne's [13] reconfiguration scheme objective is to reduce the part of the network where a restructuring of the Up\*/Down\* routing is necessary by only performing modifications on the *skyline* (tree's roots and intermediate nodes) of a multiple root tree. If combined with PPR [10] to trigger the *skyline* reconfiguration of the multiple roots tree it may require discarding unroutable packets. However, if a synchronized reconfiguration of the *skyline* is performed, unroutable packets remain stored.

Another approach is uDIRECT [18], which handles failures within unidirectional links. It makes use of a tree structure to place deadlock-free escape routes on each fault scenario. In order to prevent reconfiguration-induced deadlocks, unroutable packets are ejected to the network interface of the router at which they are stored.

On the other hand, Double Scheme [12] uses two sets of virtual channels in the network to perform spatial separation of escape resources. It also does not impede the transmission of user packets during the reconfiguration process, but it allows packet discarding in case of disconnectivity from the packet perspective, i.e. according to the resource where the packet is stored.

All the previous reconfiguration schemes provide an escape channel set for packets in a predefined fashion to avoid reconfiguration-induced deadlocks. In other words, the escape channel set for packets is computed before the reconfiguration process takes place, and it remains fixed during the whole process. Once packets enter escape channels, they must remain within the escape channel set towards their destinations, otherwise, deadlocks may arise. In order to achieve this, packets using escape channels which may later use channels not in the escape channel set must be drained.

In OSR, for instance, the escape channel set is given by the new routing function. For this reason, all channels with packets using the old routing function must be drained progressively before packets using the new routing function can make use of them. In Double Scheme (and its improved versions), the escape channel set is computed before the reconfiguration process starts, by using a separate virtual channel which must be drained from old packets before it can be used by new packets.

Finally, our approach uses an hybrid strategy when dealing with unroutable packets. It does allow temporary routing options in order to enable dependencies to route unroutable packets towards their destinations by exploiting existing compatibilities between the old and new routing functions. Hence, the escape channel set is initially given by the new routing function. However, as the reconfiguration process progresses, new routing choices are added (if necessary) to the new routing function to provide packets routed under the old routing function, a valid escape path within the new routing function (they would become unroutable packets otherwise).

As a consequence, in UPR, the escape channel set is dynamically updated during the reconfiguration process, exploiting compatibility between routing functions progressively in a channel basis, and reducing the amount of channels which require drainage of old packets. Lower channel drainage results in lower interference between packets routed under different routing functions. Thus, packets routed under the new routing function would not need to wait for drainage of packets routed under the old routing function. This results in lower packet latency penalty during the reconfiguration process.

#### 4 UPSTREAM PROGRESSIVE RECONFIGURATION

Briefly, UPR working principle is based on progressively performing local reconfiguration at routers following the TCDG associated with the final routing function (or a modified version) in reverse topological order, from sink channels towards source channels. Let us consider the initial routing function  $R_S$  before starting the reconfiguration process RP. When the RP is started,  $R_P$  (the prevailing routing function) matches  $R_S$ . Nevertheless, as the process makes forward progress,  $R_P$  evolves according to the modifications made locally at routers for each channel. On the other hand, we denote as  $R_F$  to the final routing function (and its associated  $TCDG_{R_F} = G(C, D_{R_F})$  according to Definition 6), which must be configured once RP finishes.

Graph traversal of  $TCDG_{R_F}$  from sink channels towards source channels allows the addition of new routing choices to  $R_P$  (i.e. dependencies in  $TCDG_{R_P}$ ), enabling routes provided by  $R_F$  to packets being routed under the previous routing function. Following this order, we can reduce the required amount of channels which need to be drained of packets due to the lack of alternative routing choices. More precisely, along the graph traversal, channels  $Local_{R_F}{c}$  are checked against Definition 11 with respect to  $R_P$  for each visited channel *c*. Then, channel *c* updates its  $Local_{R_F}{c}$  accordingly.

Additionally, in order to allow a more efficient RP progress, UPR exploits compatibility between  $R_F$  and  $R_P$  locally at routers according to Definitions 13 and 14. Thus, UPR may perform changes on  $R_P$  and/or  $R_F$  to exploit this compatibility. The resulting routing function after these

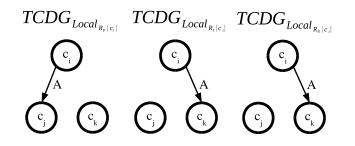


Fig. 2. Resulting  $Local_{R_N \{c_i\}}$  for channel  $c_i$  as a result of applying the upgrade operation. Notice that  $Local_{R_I \{c_i\}}$  is target conforming with respect to  $R_P$  for channel  $c_i$ , and so is  $Local_{R_N \{c_i\}}$ .

modifications to  $R_F$  is an intermediate routing function called  $R_I$ . Initially,  $R_I = R_F$ .

For the sake of clarity, updates to be performed on  $R_P$  in successive steps during the RP result in a new routing function to be applied, which we denote as  $R_N$ . Thus, after the corresponding operations are performed,  $R_N$  will become  $R_P$  for later modifications (if any). Each succeeding routing function has an associated TCDG.

As depicted, during the RP, each channel performs a series of steps  $step_i = < cond_i, oper_i >$  before RP finishes. Thus,  $cond_i$  is a predicate on c. Similarly,  $oper_i$  makes changes to the local routing function affecting only to output choices related with channel c at the corresponding router r (i.e. c is an input channel of  $r, c \in Input(r)$ ).

#### 4.1 Step condition

Assuming that a partial ordering is followed on channels, as we will describe later, each channel c checks  $cond_i$  associated with  $step_i$ . As formally defined below, channel c must ensure that its associated local routing function derived from  $R_I$  (initially,  $R_I = R_F$ ) is a target conforming local routing function according to Definition 11 with respect to  $R_P$  for channel c.

**Condition 1.** Target conforming  $Local_{R_I\{c\}}$ . A given channel c is allowed to perform  $oper_i$  associated with  $step_i$  if and only if  $Local_{R_I\{c\}}$  is a target conforming local routing function with respect to  $R_P$  for channel c.

#### 4.2 Step operation

When upgrading channel c, routing choices from  $R_I$  are added whilst those from  $R_P$  which do not conform (i.e. not present in  $R_I$ ) are removed for channel c. This operation is performed locally at each router r in a channel basis where  $c \in Input(r)$ . Hence, only routing choices provided by  $Local_{R_P}\{c\}$  are removed. Similarly, routing choices corresponding to  $Local_{R_I}\{c\}$  associated with channel c are added.

Figure 2 shows the resulting  $Local_{R_N\{c_i\}}$  for channel  $c_i$  as a result of applying the upgrade operation. Notice that  $Local_{R_I\{c_i\}}$  is target conforming with respect to  $R_P$  for channel  $c_i$ , and so is  $Local_{R_N\{c_i\}}$ .

The step operation can be represented also using  $R_P$  and  $R_I$  from a global perspective. Further details are provided in Appendix **??** within the supplementary material.

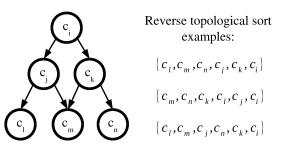


Fig. 3. Reverse topological sort example. For the same graph, multiple sorts are shown.

#### 4.3 Reconfiguration order

The order in which routers carry out the corresponding  $step_i$  is the reverse topological order of  $TCDG_{R_I}$  for each channel. Thus, at the beginning, sink channels (i.e.  $\forall c \in C : D^+(c) = \emptyset$ ) check if  $cond_i$  is satisfied. Figure 3 shows an example.

Sink channels  $c_{sink}$  having at least one incoming dependency in  $TCDG_{R_I}$ , i.e.  $\forall c \in C : D^+_{TCDG_{R_I}}(c) = \emptyset \land D^-_{TCDG_{R_I}}(c) \neq \emptyset$  ( $\{c_l, c_m, c_n\}$  in Figure 3), may start checking  $cond_i$  as they have no successors in  $TCDG_{R_I}$ . If no topology changes have been performed, these channels belong to  $C_D$  (see Definition 1).

That being said, sink channels do not satisfy Condition 1 because the lack of output targets in the  $TCDG_{R_I}$ . As a consequence,  $Local_{R_I}\{c_{sink}\}$  will not conform with respect to  $R_P$  for sink channel  $c_{sink}$ :

$$T^{-}_{TCDG_{R_{P}}}(c_{sink}) \notin T^{+}_{TCDG_{R_{I}}}(c_{sink})$$
$$T^{-}_{TCDG_{R_{P}}}(c_{sink}) \notin \emptyset$$

Sink channels represent an exception which must be accounted for. Therefore, Condition 1 is extended as follows:

**Condition 2.** Target conforming  $Local_{R_I\{c\}}$  with sink exception. A given channel c is allowed to perform  $oper_i$  associated with  $step_i$  if and only if  $Local_{R_I\{c\}}$  is a target conforming local routing function with respect to  $R_P$  for channel c or  $D^+(c) = \emptyset \wedge D^-(c) \neq \emptyset$ .

Source channels  $c_{source}$  having at least one outgoing dependency in  $TCDG_{R_P}$ , i.e.  $\forall c \in C : D^-_{TCDG_{R_P}}(c) = \emptyset \land D^+TCDG_{R_P}(c) \neq \emptyset$  ( $c_i$  in Figure 3) will always satisfy Condition 1 regardless of their dependencies in  $TCDG_{R_I}$ because they do not have any incoming targets. Thus,  $Local_{R_I}\{c_{source}\}$  will always conform with respect to  $R_P$  for source channel  $c_{source}$ :

$$T^{-}_{TCDG_{R_{P}}}(c_{source}) \subseteq T^{+}_{TCDG_{R_{I}}}(c_{source})$$
$$\emptyset \subseteq T^{+}_{TCDG_{R_{I}}}(c_{source})$$

Besides, orphan channels  $c_{orphan}$  in  $\{c : D_{TCDG_{R_P}}^-(c) = \emptyset$  and  $D_{TCDG_{R_P}}^+(c) = \emptyset, \forall c \in C\}$  (i.e. with no incoming/outgoing dependencies in  $TCDG_{R_P}$ ) always satisfy Condition 1 regardless of their dependencies in  $TCDG_{R_I}$ . Orphan channels follow the same reasoning as with source channels.

#### 4.4 Selective halting

Upon channel c condition evaluation, c may not satisfy Condition 2. Then, there exists at least one incoming target to c routed under  $R_P$  for which is not provided any alternative route by  $R_I$ .

$$T^{-}_{TCDG_{B_{P}}}(c) \not\subseteq T^{+}_{TCDG_{B_{I}}}(c)$$

In order to comply with Condition 2, it must be ensured that no incoming targets from  $R_P$  for which  $R_I$  does not provide any route at *c* are fed into *c* (a.k.a. offending targets). This requires *c* predecessors in  $TCDG_{R_P}$  to remove incoming dependencies (i.e. drain packets) towards *c* bringing the offending targets up to the source channels which inject packets towards these targets going through *c*.

As a consequence, some pairs of processing nodes will be unable to communicate temporarily due to the lack of connectivity among them. On the other hand, injection will be halted for as short as possible. This approach is referred to as *selective halting* dynamic reconfiguration, which corresponds to Case 7 in Lysne's methodology [16].

Figure 4 shows an example of a *selective halting* scenario. Channel  $c_i$  satisfies the RP order (see Section 4.3) but it does not satisfy Condition 2:

$$T^{-}_{TCDG_{R_{P}}}(c_{i}) \not\subseteq T^{+}_{TCDG_{R_{I}}}(c_{i})$$
$$\{A\} \not\subseteq \{B\}$$

We can address this issue by halting injection of target A at channel  $c_s$ . Effectively removing dependency  $(c_s, c_i, A)$  as well as unnecessary dependencies underneath, reducing  $R_P$ , which becomes  $R'_P$ . After this modification,  $Local_{R_I}\{c_i\}$  is target conforming with respect to  $R_N$  (equal to  $R'_P$ ). Thus, channel  $c_i$  will satisfy Condition 2 when  $R_N$  becomes  $R_P$  in the next step.

#### 4.5 Exploiting *TCDG* conformability

Exploiting conformability is, in fact, one of the simplest cases of interoperability between routing functions which helps to reduce *selective halting* in some cases. UPR takes advantage of the existing conformability between  $TCDG_{R_P}$  and  $TCDG_{R_I}$  when either channels are checking their step condition (i.e. upgrading) or processing requests from successor channels in  $TCDG_{R_P}$  to remove dependencies.

## 4.5.1 Exploiting conformability through $R_P''$ to remove dependencies

Exploiting conformability through  $R''_P$  consists in taking advantage of a target conforming routing local function defined over  $R''_P$  (reduced version of  $R_P$ , see Definition 13) with respect to  $R_P$  to enable dependency removal from  $TCDG_{R_P}$  if needed. This is the case for routing functions offering multiple routing choices towards the same target.

Let us consider the scenario shown in Figure 5. Channel  $c_i$  satisfies the RP order (see Section 4.3) but Condition 2 is not met because  $Local_{R_I}\{c_i\}$  is not target conforming with respect to  $R_P$ . Thus,  $R_N$  would result in unroutable packets arising at channel  $c_i$  coming from  $c_j$  towards target A.

Then,  $c_i$  requests channel  $c_j$  to remove dependency  $(c_j, c_i, A)$ . Notice that the desired routing function  $R_N$ 

(equal to  $R''_P$ ) to be applied next, yields  $Local_{R_N}\{c_j\}$  to be target conforming with respect to  $R_P$ . This is due to dependency  $(c_j, c_k, A)$  which provides an alternative route for target A at  $c_j$ . Then,  $c_j$  can safely remove  $(c_j, c_i, A)$  while keeping routing connectivity. Hence,  $c_j$  applies  $Local_{R_N}\{c_j\}$ and it acknowledges the removal to  $c_i$ .

Channel  $c_i$  in turn, will apply its step operation once the removal is acknowledged because it will satisfy Condition 2. The resulting graph is shown as  $TCDG_{R_{N+1}}$ .

## 4.5.2 Exploiting conformability through $R_I''$ to upgrade channels

UPR may perform  $R_I$  reduction enabling the RP to make progress faster. To achieve this, a given channel  $c_i$  may remove output choices provided by  $Local_{R_I\{c_i\}}$  towards a particular target t if there exist alternative routes for which downstream channels in  $TCDG_{R_I}$  already completed their upgrade operation. Hence, removing precedence restrictions towards non upgraded channels in  $TCDG_{R_I}$ .

Figure 6 shows a simple scenario where conformability through  $R''_I$  can be used. Channel  $c_i$  cannot check its upgrade condition until both channels  $\{c_j, c_k\}$  complete their upgrade operation due to the partial order established  $\{c_j \prec c_i, c_k \prec c_i\}$ .

However, upon  $c_j$  upgrade operation is completed,  $c_i$  finds a target conforming local routing function  $Local_{R''_{I}\{c_i\}}$  with respect to  $R_I$  by removing dependency  $(c_i, c_k, A)$  from  $R_I$ . Thus,  $c_i$  may start checking Condition 2 because now  $c_i$  is only preceded by  $c_j$ .

#### 4.5.3 Restoring $R_F$ from $R_I''$

Modifications performed on  $R_I$  (initially,  $R_I = R_F$ ) due to conformability exploitation (see Section 4.5.2) make  $R_I$ to diverge from  $R_F$ . Nevertheless, the reduced version  $R''_I$ always remains connected and it satisfies:

$$TCDG_{R_{I}^{\prime\prime}} \subseteq TCDG_{R_{I}} \subseteq TCDG_{R_{F}}$$

As explained in Section 4.5.2, routing choices removed from the initial  $R_I$ , were removed by channels for which their direct successors in  $TCDG_{R_I}$  were not upgraded to speed up the RP. Hence, upon each direct successor completes its upgrade operation, these routing choices can be restored. Therefore, they can be added back to  $TCDG_{R_I}$ safely without creating dependency cycles assuming  $R_F$  is deadlock-free.

The dependency restoration process starts from sink channels towards source channels during the RP as soon as each channel completes its upgrade operation following the reconfiguration order.

#### 4.6 Exploiting TCDG compatibility

Compatibility between two routing functions, namely  $R_P$  and  $R_I$  (initially  $R_P = R_S$  and  $R_I = R_F$ ), can be addressed from their associated *TCDG* perspective in a channel basis. The objective is to reduce *selective halting* at source channels.

As in Section 4.5, UPR takes advantage of the existing compatibility between  $TCDG_{R_P}$  and  $TCDG_{R_I}$  when channels are either checking their step condition or processing requests from successor channels in  $TCDG_{R_P}$  to remove dependencies.

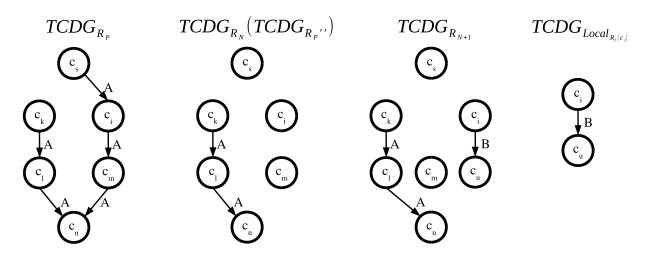


Fig. 4. Selective halting example of offending target A injected through sink channel  $c_s$ .  $Local_{R_I}\{c_i\}$  is not target conforming with respect to  $R_P$  due to offending target A coming from  $c_s$ . Hence, removal of dependency  $(c_s, c_i, A)$  (and unnecessary dependencies underneath) is performed, resulting in  $R''_P$  which makes  $Local_{R_I}\{c_i\}$  target conforming with respect to  $R''_P$ . Channel  $c_i$  completes its upgrade operation at  $R_{N+1}$ 

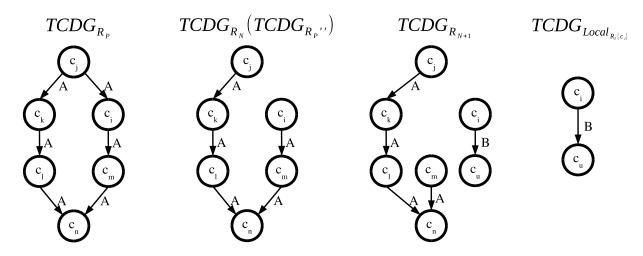


Fig. 5. Dependency  $(c_j, c_i, A)$  removal exploiting conformability due to alternative route provided by dependency  $(c_j, c_k, A)$  at  $c_j$  for target A. Hence,  $Local_{R_I}\{c_i\}$  is target conforming with respect to  $R''_P$  which will be used in the next step (denoted as  $R_N$ ). Finally,  $c_i$  will be able to complete its upgrade operation resulting in the graph denoted as  $TCDG_{R_{N+1}}$ .

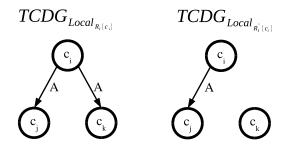


Fig. 6. Upon  $c_j$  upgrades, following the reconfiguration order, channel  $c_i$  removes dependency  $(c_i, c_k, A)$  to release from partial order  $c_k \prec c_i$ . Thus,  $c_i$  does not have to wait for  $c_k$  to complete its upgrade operation.

### 4.6.1 Exploiting compatibility through $R'_P$ to remove dependencies

Let us consider the case for channel  $c_i$  which satisfies the reconfiguration order but it does not comply with Condition 2 due to the offending target *A*. This scenario is shown in Figure 7.

Channel  $c_i$  requests  $c_j$  to remove dependency  $(c_j, c_i, A)$ 

bringing target A into  $c_i$  in  $TCDG_{R_P}$ . Upon processing the removal request at  $c_j$ , it acknowledges that there exists an adjacent channel in the topology  $c_k$  which provides an alternative route for target A in  $TCDG_{R_P}$ . Besides, channel  $c_k$  is not  $c_j$  predecessor in  $TCDG_{R_P}$ . Otherwise, adding dependencies from  $c_j$  to  $c_k$  would create cycles in  $TCDG_{R_P}$ .

Then, by extending  $R_P$  adding dependency  $(c_j, c_k, A)$ (i.e. becoming  $R'_P$  in the next step  $(R_N)$ ),  $c_j$  will be able to remove dependency  $(c_j, c_i, A)$  by exploiting conformability. Thus, performing  $R'_P$  reduction  $(R'_P)''$ , denoted as  $R_{N+1}$  in Figure 7.  $Local_{R''_P\{c_j\}}$  (i.e.  $R_P$  without dependency  $(c_j, c_i, A)$ ) is a compatible local routing function with respect to the initial  $R_P$  according to Definition 14 because we found an extension  $R'_P$  through the addition of dependency  $(c_i, c_k, A)$  which is target conforming with respect to  $R_P$ .

Besides,  $Local_{R_{N+1}\{c_j\}}$  is target conforming with respect to  $R_N$ . This modification, in turn, makes  $Local_{R_I\{c_i\}}$  target conforming with respect to  $R_{N+1}$ . Thus,  $c_i$  will satisfy Condition 2 as soon as  $R_{N+1}$  becomes the prevailing routing function  $R_P$ . The resulting routing function  $R_{N+2}$  is shown

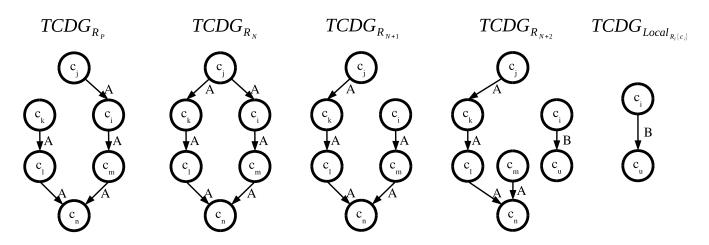


Fig. 7. Dependency removal compatibility scenario. Channel  $c_i$  requests removal of dependency  $(c_j, c_i, A)$ .  $c_j$  adds dependency  $(c_j, c_k, A)$  to  $TCDG_{R_P}$  to fulfil the removal request.

after  $c_i$  performs its upgrade operation.

## 4.6.2 Exploiting compatibility through $R'_I$ to upgrade channels

This case can be explained using the same scenario proposed to exploit compatibility to remove dependencies, Figure 8 illustrates this case. As in Section 4.6.1, channel  $c_i$  satisfies the reconfiguration order but it does not comply with Condition 2 due to the offending target A. Nevertheless, there exists an adjacent channel in the topology  $c_v$  providing an alternative route for target A in  $TCDG_{R_I}$ . Additionally,  $c_v$  is not  $c_i$  predecessor in  $TCDG_{R_I}$ . Otherwise, adding dependencies from  $c_i$  to  $c_v$  would create cycles in  $TCDG_{R_I}$ .

According to Definition 14,  $Local_{R_I \{c_i\}}$  is a compatible local routing function with respect to  $R_P$  for channel  $c_i$ because it can extend  $R_I$  (i.e.  $R'_I$ ) to provide an alternative route for target A. Thus,  $Local_{R_N \{c_i\}}$  becomes target conforming with respect to  $R_P$ .

Additionally, extending  $R_I$  by adding dependency  $(c_i, c_v, A)$  to  $TCDG_{R_I}$  also acts on  $c_i$  upgrade order. In other words, now  $c_v \prec c_i$ , as a result  $c_i$  must wait for  $c_v$  to upgrade (unless  $c_v$  was already upgraded). Deadlock may arise if exploiting compatibility through  $R_I$  is used in combination of conformability exploitation through  $R''_I$  when restoring missing dependencies removed by the later. However, this can be avoided by taking removed dependencies into account when extending  $R_I$ . Refer to Appendix ?? in the supplementary material for more details.

#### 4.6.3 Restoring $R_F$ from $R'_I$

Exploiting compatibility through  $R'_I$  to upgrade channels is only performed by channels which do not satisfy Condition 2. Therefore, there exists at least one incoming target for which  $Local_{R_I\{c\}}$  does not provide any output choice. In other words, incoming targets exist at channels for which  $R_I$  did not expect to be there.

This means that eventually, channels bringing these incoming targets using  $R_P$  will complete their upgrade operation. Hence, old dependencies towards upgraded channels downstream will be removed. Upon these dependencies removal, channels which extended their local routing function under  $R_I$  (i.e.  $Local_{R'_I \{c\}}$ ) will be able to remove the previously added dependencies both in  $R_P$  and  $R_I$ . Residual dependencies on channels from older routing choices not provided by  $R_F$  are also known as *ghost dependencies*.

In the worst case, *ghost dependencies* will be removed at source channels upon their upgrade operation is completed. Hence, *ghost dependencies* removal will propagate downwards  $TCDG_{R_P}$  allowing upgraded channels to remove unnecessary dependencies both in  $TCDG_{R_P}$  and  $TCDG_{R_I}$ . The interested reader may refer to Appendix ?? in the supplementary material for an example.

#### 4.7 Deadlock-free RP sufficient conditions

According to Lysne's methodology [16] a deadlock-free reconfiguration process can be devised if the following conditions are upheld:

- 1) The prevailing routing function is connected and deadlock-free at all times.
- 2) During an *Adding Phase*, no routing choice may be added to any switch that closes a cycle of dependencies on escape resources.
- 3) During a *Removing Phase*, no routing choice may be removed from any switch before it is known that there will be no packet needing this routing choice; either to proceed or to enter escape resources.
- 4) All potential *ghost dependencies* are removed from the network before a transition from a *Removing Phase* to an *Adding Phase*.

We assume both the initial routing function  $R_S$  and final routing function  $R_F$  to be connected and deadlockfree before the RP starts (1<sup>st</sup> condition). During an *Adding Phase* no routing choice is added such that it creates a cycle on escape resources. This is guaranteed by following the reconfiguration order explained in Section 4.3.

Routing choices added by a given channel are added towards successor channels which already completed their upgrade operation, therefore due to the reconfiguration order being the reverse topological order, paths towards *sink* channels are always available through  $R_I \subseteq R_F$ . Besides, routing choices added by exploiting compatibility

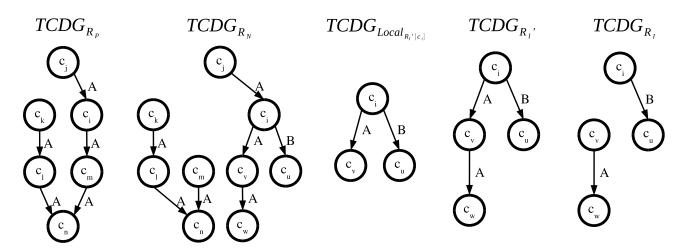


Fig. 8. Upgrade compatibility scenario. Channel  $c_i$  extends  $R_I$  adding dependency  $(c_i, c_v, A)$  to provide alternative route for target A coming from  $c_j$  in  $R_P$ . Hence,  $Local_{R_I}\{c_i\}$  is compatible with respect to  $R_P$ .

are added towards non predecessor channels in either  $R_P$  (dependency removal request) or  $R_I$  (to satisfy the step condition). Hence, no cycles can be formed during an *Adding Phase* ( $2^{nd}$  condition).

Channels may remove routing choices when applying their step operation. In order to do that, they must fulfil the step condition, which guarantees that incoming packets will always have a routing choice alternative provided by  $R_I$ . Routing choices removed by exploiting conformability/compatibility cannot remove dependencies such that unroutable packets arise due to the computation of a  $Local_{R_N{c}}$  which is target conforming with respect to  $R_P$ . Hence, during a *Removing Phase* it is guaranteed that packets will always have a route available towards escape resources ( $3^{rd}$  condition). In the worst case scenario, *selective halting* would be applied, draining packets which would become unroutable otherwise before removing the corresponding dependencies.

Ghost dependencies are guaranteed to be either completely removed or provisioned by exploiting compatibility through  $R'_I$  on channels which already completed their upgrade operation (4<sup>th</sup> condition). Thus, keeping escape resources free from dependency cycles (*ghost dependencies* removed) and unroutable packets (*ghost dependencies* provisioned in  $R_I$ ).

#### **5** EVALUATION

In this section, we evaluate the proposed reconfiguration scheme. The goal of this evaluation is to assess the suitability of UPR and to show that it can benefit from compatibility exploitation between two routing algorithms to reduce *selective halting* at sources while also reducing the need for packet drainage at channels.

In the first part, we describe the methodology, topology and routing algorithms used for the evaluation. Afterwards, we explain the metrics used to present the results and analysis.

#### 5.1 Evaluation methodology

For our proposal evaluation we developed a sophisticated simulation tool which allowed us to represent the reconfiguration process as a concurrent computation of graph operations by multiple processes. Each process comprises operations made by a single unidirectional channel (channel for short) within the directed graph representing the network topology.

Channel dependency information is available globally for all channels. This information is stored using graph representations  $TCDG_{R_S}$ ,  $TCDG_{R_P}$ ,  $TCDG_{R_I}$  and  $TCDG_{R_F}$  associated to each routing function (see Section 4 for more details). These shared data structures yield a critical section and they are accessed by channels to read and/or update their dependencies information atomically. This guarantees dependency information to be updated at all times so that decisions made by channels are always based on the current state of the system.

Besides, each channel c is in charge of the addition/removal of outgoing dependencies devised from its local perspective. Therefore, c will only perform modifications to  $TCDG_{R_P}$ ,  $TCDG_{R_I}$  involving dependencies in  $TCDG_{Local_{R_P}\{c\}}$ ,  $TCDG_{Local_{R_I}\{c\}}$ . In other words, dependencies within sets  $D^+_{TCDG_{R_P}}(c)$  and  $D^+_{TCDG_{R_I}}(c)$ . This is consistent with Definition 2 (a.k.a. distributed routing).

#### 5.1.1 Topology

The network is built from a  $5 \times 5$  mesh topology using bidirectional physical links between router nodes. Each bidirectional link is considered as two independent unidirectional channels. For simplicity, we assume a single virtual channel (i.e. no virtual channels).

#### 5.1.2 Routing algorithms

We consider four different minimal routing algorithms: nonadaptive algorithms *xy* and *yx*, and the partially adaptive algorithms *odd-even* [19] and *negative-first* [20]. Routing algorithms *xy* and *yx* lack of any degree of adaptiveness, providing a single route per source-destination pair. On the other hand, *odd-even* (*oe*) and *negative-first* (*nf*) may provide multiple routes for each source-destination pair and a reasonable degree of adaptiveness. Each combination of two distinct routing algorithms results in a different scenario for the reconfiguration process to change from one routing algorithm to the other.

#### 5.1.3 Evaluation metrics

The first metric evaluated is the amount of channels which require drainage of packets. We consider that a channel is required to be drained of packets if it cannot satisfy Condition 2 due to some incoming target/s. Thus, it has to request incoming dependencies removal to upstream channels for one or more targets going through this channel following the  $TCDG_{R_P}$ .

This metric considers a channel as *requiring* drainage as soon as a single target brought by the old routing function is not provided any output choice by the new routing function. This results in a conservative metric because it does not consider any particular distribution of packets in the network. In a realistic scenario, depending on the assignment of flits or packets to buffers, channel drainage may not be necessary regardless of the output choices provided by the new routing function. For example, neighbor traffic will not distribute packets towards destinations comprising multiple hops. Hence, regardless of the provided paths by the routing function between source-destination pairs, some of them will never be used by packets towards some destinations.

Another useful metric is the amount of halted flows (i.e. source-destination pairs) for which *selective halting* has been applied during the RP for some period at source channels. As with the previous metric, this considers a worst case scenario because depending on the traffic pattern, some source-destination pairs may never establish communication. In a real system, this would depend on the job scheduling and task mapping techniques. Notice that injection *selective halting* is applied at some source-destination pairs if and only if no available routes exist between those processing nodes.

#### 5.2 Results and analysis

The Upstream Progressive Reconfiguration algorithm has been evaluated triggering the RP for each combination of routing algorithms. Figure 9 shows the ratio of channels which required drainage of at least one incoming target with respect to the total amount of channels available in a  $5 \times 5$ mesh network. Each bar represents the final routing algorithm while the initial routing algorithm is in the horizontal axis.

Figure 9a shows the channel ratio requiring drainage if relying solely in *selective halting*. First, the figure indicates that not all channels are required to be drained, this is due to channels yielding a target conforming  $Local_{R_I}{_c}$ with respect to  $R_P$  (sink channels always satisfy this). Nonadaptive algorithms xy and yx have a single route per source-destination pair. Hence, when used as initial routing algorithms, lower channel drainage is observed due to these algorithms restraining the amount of different routes towards the same destination.

On the other hand, using xy and yx as final routing algorithms increases the drained channels ratio for the same reason. Due to the existence of a single path between each source-destination pair, the ratio of shared dependencies

with the initial routing algorithm is lower, specially when combined with partially adaptive routing algorithms *oe* and *nf* as the initial routing algorithms. Adaptiveness degree provided by *oe* and *nf* when used as initial routing algorithms reduce the amount of channels with a target conforming  $Local_{R_I\{c\}}$  due to a higher amount of targets going through channels at  $R_P$ . Thus, more channels will be drained in these cases (greater than 60%).

Exploiting conformability and compatibility results regarding drained channels are shown in Figure 9b. Clearly, this shows great improvements when oe and nf are used as initial routing algorithms due to the exploitation of conformability to reduce  $R_P$  in order to remove unwanted dependencies. In addition, when combined with xy and yx as final routing algorithms, the amount of drained channels is lowered to less than 45% (lower than 30% for *nf* as initial routing algorithm) due to the great chances of exploiting compatibility within  $R_I$  to upgrade channels, increasing the amount of different routes provided by xy, yx. Greater reduction is obtained when combined with *oe* and *nf* as final routing algorithms (lower than 20%) due to a greater amount of shared dependencies (i.e. portions of paths between source-destination pairs) which increases the amount of channels with target conforming  $Local_{R_I\{c\}}$ .

Channel drainage ratio when exploiting conformability/compatibility relative to just *selective halting* is shown in Figure 9c. It can be observed that greater improvements (i.e. less channels requiring drainage) are obtained combining partially adaptive algorithms *oe*, *nf*. These routing algorithms are maximally extended such that no dependencies may be added to their associated *TCDG* such that they do not create a cycle. This increases the amount of target conforming  $Local_{R_I\{c\}}$  for channels due to a large amount of shared dependencies among both routing functions.

No significant improvement is obtained when algorithms *xy*, *yx* are used as initial routing algorithms with respect to relying only on *selective halting*. This is due to a low amount of target conforming  $Local_{R_I}{}_{c}$  found among channels. Besides, due to *oe* and *nf* being maximally extended routing functions, compatibility cannot be exploited to a great extent when these algorithms are used as final routing algorithms. Reduction of these routing algorithms would be desirable in order to leave margin for UPR to add dependencies such that non target conforming  $Local_{R_I}{}_{c}$  become compatible.

Channel drainage against other reconfiguration schemes can be greatly reduced. For example, OSR always requires all channels to be drained from all packets under  $R_P$  for the proposed combinations of initial and final routing algorithms. This is due to the use of the two distinct sets of escape resources provided by  $R_P$  and  $R_I$ . The former must be used by packets routed under  $R_P$  and the later will be used for new injected packets under  $R_I$ . In OSR, at any given moment in time, channels may belong to only one of these predefined escape sets. This, in turn, makes OSR unlikely to benefit from the dynamic nature of the reconfiguration process and existing compatibilities between these two escape channel sets.

Figure 10 shows halted flows during the reconfiguration process. Figure 10a shows halted flows resulting from applying only *selective halting*. Worst cases are combinations

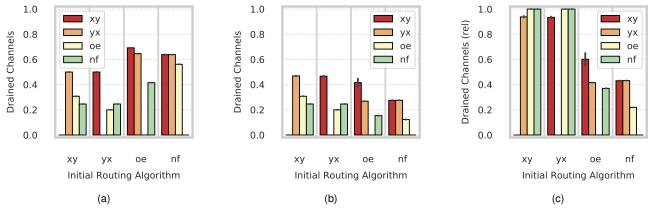


Fig. 9. Drained channels ratio: (a) Using only *selective halting* of traffic at source channels; (b) Exploiting conformability and compatibility; (c) Exploiting conformability/compatibility with respect to using *selective halting* only.

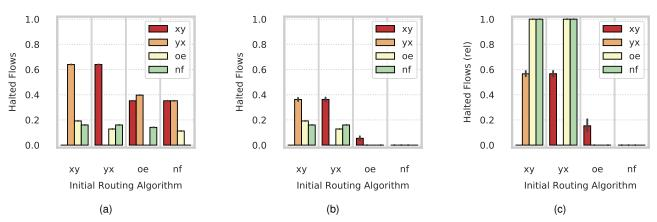


Fig. 10. Halted flows ratio: (a) Using only *selective halting* of traffic at source channels; (b) Exploiting conformability and compatibility; (c) Exploiting conformability/compatibility with respect to using *selective halting* only.

between *xy* and *yx* requiring to halt injection of more than 60% of flows due to the lack of alternative routes between each source-destination pair. Hence, a single channel requiring the removal for a particular incoming target triggers the injection *selective halting* of that target at multiple source channels.

Regardless of the initial routing algorithm used, setting *oe* and *nf* as the final routing algorithms, keeps the ratio of halted flows under 20%. This is a direct consequence of the increased amount of routing choices (and portions of paths) which are shared with the initial routing algorithm due to a greater number of paths between each source-destination pair. Thus, a low amount of removal requests is received at upstream channels to remove offending targets towards downstream channels.

When exploiting conformability and compatibility halted flows results are shown in Figure 10b. We can observe a great reduction in halted flows required from the combination between xy and yx, which now is less than 40% which represents a 60% with respect to applying only *selective halting* according to Figure 10c. Besides, halted flows for *oe* and *nf* used as the initial routing algorithms are completely avoided in some cases (i.e. 0%) except for combination *oe-xy* which has been brought from around 37% to 8%.

Overall, halted flows ratio is reduced when exploiting conformability/compatibility. However, halted flows reduction is greater for combinations among routing algorithms offering multiple routes between source-destination pairs. This increases the probability that some paths (or portion of paths) followed by packets towards its destination can be shared among both routing algorithms, either directly or by finding a compatible  $Local_{R_I}{c}$  at channels depending on the extension capability yielded by the final routing algorithm.

Existing reconfiguration schemes do not rely on selective injection halting of flows. Instead, they rely on buffer occupancy backpressure, which may prevent source channels to inject packets towards any destination. This is of special importance because old packets interference with new packets may block new packets forwarding at a given channel. This interference is propagated backwards, resulting in new packets being blocked at source channels.

Proposals such as OSRLite [15] try to alleviate this problem by allowing packets routed under the new routing function to be routed (from a certain point in the network) using the old routing function. However, under a congested scenario this dramatically increases the amount of packets under the old routing function that have to be drained from the escape channel set provided by the new routing function. Thus, delaying RP forward progress significantly.

#### 6 CONCLUSION

In this paper, we have proposed a new process for deadlockfree dynamic reconfiguration which is able to exploit existing conformability and compatibility among two distinct routing functions. This process is applicable to any routing algorithm independently of the underlying topology. Besides, it can be applied to packet switching, virtual cutthrough and wormhole switching (the interested reader may refer to [6] for a formal proof), and it does not require additional resources. Our proposal guarantees the absence of deadlocks during the reconfiguration process relying on Duato's theory [6].

The results show that it is not always necessary to drain all channels from packets using previous routing choices but they can be rerouted according to the new routing function as long as it provides alternative route choices for those packets.

What is more interesting is that both the old routing function and the new routing function can be modified in a partially ordered stepped process such that they coexist. Coexistence among routing functions reduces interference of the reconfiguration process with the transmission of packets. This can lead to scenarios where uninterrupted transmission of packets between processing nodes is allowed while the reconfiguration process takes place.

Another important aspect regarding the potential benefits obtained by UPR is that conformability can be exploited to a higher degree when the initial routing algorithm provides a greater amount of paths (i.e. routing choices) between source-destination pairs. On the other hand, compatibility exploitation can be achieved when the final routing algorithms provide a smaller amount of routing choices. This puts on display the potential of this algorithm to be applied for reconfiguration scenarios due to planned/unplanned channel deactivation which may result in topology changes (e.g. energy saving policies, component failures, etc.).

Finally, UPR addresses the challenges introduced when reconfiguring networks. It reduces the amount of channels requiring drainage of packets while also reducing packet injection halting at processing nodes. Additionally, it avoids reconfiguration-induced deadlocks while performing routing choice addition/removal on a channel-by-channel basis.

#### 7 FUTURE WORK

Our findings suggest the potential use of UPR to address multiple issues involving network reconfiguration. Besides, there are some aspects of our proposal which can be improved to achieve better performance and/or extended to provide support for different scenarios. A brief description of these aspects is provided in this section.

First, better results are expected if additional resources are provided for UPR to exploit conformability and compatibility with respect to channel drainage and halted flows. This is similar to the working principle of reconfiguration techniques such as the Fully Adaptive Double Scheme [12]. An interesting use case of UPR is the integration with *power-aware* techniques to improve energy efficiency. Results show the potential of UPR to perform planned addition/removal of routing choices (possibly due to on/off links) while reducing interference with packet transmission. UPR always ensures escape path availability prior to dependencies removal due to link shutdown (and all its associated channels, including virtual channels). This provides *power-aware* techniques full flexibility.

On the contrary, *power-aware* techniques which solely rely on routing algorithms adaptiveness degree, can lead to an incomplete escape channel set. As a consequence, unroutable packets may arise resulting in deadlock configurations. Thus, diminishing *power-aware* techniques flexibility.

Besides, further analysis of the use of UPR in conjunction with topology agnostic routing algorithms such as Tree-turn Routing [21] or Segment-based Routing [22] in order to deal with topology changes would be desirable. These issues will be addressed further in future work.

Last, ongoing research is being developed to provide unplanned link deactivation support (e.g. component failures). Unplanned link deactivation may result in unroutable packets being blocked at channel queues. Existing proposals handle this scenario discarding those packets. Thus, preventing reconfiguration-induced deadlocks while guaranteeing forward progress of the reconfiguration process.

Due to UPR compatibility exploitation, alternative escape resources can be provided to blocked packets by extending either  $R_P$  or  $R_I$ . Hence, reducing the amount of packets which have to be discarded. Nevertheless, this must be performed carefully, such that these extensions do not prevent forward progress of the reconfiguration process.

#### ACKNOWLEDGMENTS

This work has been jointly supported by the Spanish MINECO and European Commission (FEDER funds) under the project RTI2018-098156-B-C52 (MINECO/FEDER), and by Junta de Comunidades de Castilla-La Mancha under the project SBPLY/17/180501/000498. Juan-José Crespo is funded by the Spanish MECD under national grant program (FPU) FPU15/03627.

#### **APPENDIX** A

#### **GLOBAL REPRESENTATION OF STEP OPERATION**

From the global routing function point of view, the resulting  $R_N$  applied at next step can be induced from its  $TCDG_{R_N}$  representation which can be formulated using graph operations as combination of  $TCDG_{R_P}$  and  $TCDG_{R_I}$ . First, we compute the induced subgraph on  $TCDG_{R_I}$  by  $c_i$  direct successors (out-neighborhood  $N^+(c_i)$ ) including  $c_i$ , denoted as  $TCDG_{R_I}\{c_i\}$ .

$$TCDG_{R_I\{c_i\}} = TCDG_{R_I}[N^+_{TCDG_{R_i}}(c_i) \cup \{c_i\}]$$

Then, we remove  $c_i$  outgoing dependencies from  $TCDG_{R_P}$ . The resulting graph is denoted as  $TCDG_{R_P\{-c_i\}}$ .

$$TCDG_{R_{P}\{-c_{i}\}} = (C, \{(c_{j}, c_{k}, t) : (c_{j}, c_{k}, t) \in D_{R_{P}} \land c_{j} \neq c_{i}\})$$

Finally,  $TCDG_{R_N}$  is obtained adding graphs  $TCDG_{R_P\{-c_i\}}$  and  $TCDG_{R_I\{c_i\}}$ . Figure 11 illustrates an example of  $TCDG_{R_N}$  computation.

$$TCDG_{R_N} = TCDG_{R_P\{-c_i\}} + TCDG_{R_I\{c_i\}}$$

#### APPENDIX B

# DEADLOCK AVOIDANCE WHEN EXPLOITING CONFORMABILITY THROUGH $R''_I$ while exploiting compatibility through $R'_I$ to upgrade channels

There is an important consideration that must be taken into account when exploiting conformability through  $R''_I$  (see Section 4.5.2) and also compatibility through  $R'_I$  to upgrade channels, in order to prevent reconfiguration-induced dead-locks.

Given a channel  $c_i$  with a compatible  $Local_{R_I}\{c_i\}$  which extends  $R_I$  by adding some dependency towards an adjacent channel in the topology  $c_k$ . Channel  $c_k$  may not be  $c_i$ predecessor in  $TCDG_{R_I}$  but it could be in  $TCDG_{R_F}$  because  $R_I$  is a reduced version of  $R_F$ . Then, when restoring  $R_F$  from  $R''_I$  (see Section 4.5.3) by adding missing dependencies, cycles may arise. Let us see an example scenario in Figure 12 by tracing a possible computation of a RP.

Initially, all channels  $\{c_i, c_j, c_k, c_l, c_m\}$  in  $TCDG_P$  are not upgraded. We also assume that these channels are neither sources nor sinks (see Figure 12a). Only a portion of the TCDGs is shown for simplicity. Hence, additional dependencies to keep both  $R_P$  and  $R_I$  connected are assumed and omitted for brevity.

The RP trace is shown in Figure 12b. First, channel  $c_l$  completes its upgrade operation resulting in  $TCDG_{R_N}$ . In the next step,  $c_j$  realizes that it could satisfy the reconfiguration order by exploiting conformability through  $R''_I$ . Thus, removing dependency  $(c_j, c_i, B)$  from  $TCDG_{R_I}$ , giving  $TCDG_{R_{N+1}}$  as a result. Afterwards, following the reconfiguration order, channel  $c_k$  upgrades and the result is shown in  $TCDG_{R_{N+2}}$ .

Later, channel  $c_i$  checks Condition 2 which does not satisfies due to target A brought by  $c_m$ . It extends  $R_I$  by adding dependency  $(c_i, c_k, A)$ , completing its upgrade operation (see  $TCDG_{R_{N+3}}$ ). Due to  $c_i$  upgrade completion,  $c_j$  restores dependency  $(c_j, c_i, B)$  in  $TCDG_{R_{N+4}}$ . A cycle comprising channels  $\{c_j, c_i, c_k\}$  arises.

Two different approaches can be devised to prevent reconfiguration-induced deadlocks in this scenario:

- 1) When exploiting compatibility through  $R'_I$  to upgrade channels: Prevent dependency addition towards  $c_i$  predecessors in  $TCDG_{R_I} + TCDG_{R_F}$ . This assumes that missing dependencies from  $TCDG_{R_F}$  can be added at any moment to  $TCDG_{R_I}$ .
- When *restoring* R<sub>F</sub> from R''<sub>I</sub> (see Section 4.5.3): Delay dependency restoration towards channel c<sub>i</sub> if cycles arise until removal of auxiliary dependencies introduced by R'<sub>I</sub>.

For simplicity, we have considered the first approach in UPR's implementation.

#### APPENDIX C RESTORING $R_F$ FROM $R'_I$ EXAMPLE

Figure 13 illustrates an example scenario where extra dependencies added during the RP to  $TCDG_{R_I}$  are removed. Recall that these dependencies were introduced by exploiting compatibility through  $R'_I$  to upgrade channels (see Section 4.6.2). Channel  $c_i$  added dependency  $(c_i, c_k, A)$  (dashed in Figure 13a) to satisfy Condition 2 and it completed its upgrade operation in a previous step. Thus,  $c_i$  is applying an extended local routing function  $Local_{R_P} \{c_i\} = Local_{R'_I} \{c_i\}$  derived from  $R_I$ . In the current state, upstream channel  $c_j$  is performing its upgrade operation. Therefore it satisfies the reconfiguration order and Condition 2 because either:

- $Local_{R_I} \{c_j\}$  is target conforming with respect to  $R_P$ .
- Channel  $c_j$  found a target conforming  $Local_{R'_I} \{c_j\}$ . Therefore,  $Local_{R_I} \{c_j\}$  is compatible with respect to  $R_P$  according to Definition 14.
- Removal of dependencies bringing target A from upstream channels in  $TCDG_{R_P}$ .

Once  $c_j$  completes its upgrade operation, removal of dependency  $(c_j, c_i, A)$  propagates towards  $c_i$ . Channel  $c_i$  realizes that there are no more incoming dependencies bringing target A. Therefore,  $c_i$  removes the previously added dependency  $(c_i, c_k, A)$  from  $TCDG_{R_P}$  and  $TCDG_{R_I}$  because dependency  $(c_i, c_k, A)$  does not belong to  $TCDG_{R_F}$  (see Figure 13b). Dependency removal will keep propagating towards downstream channels in  $TCDG_{R_P}$ .

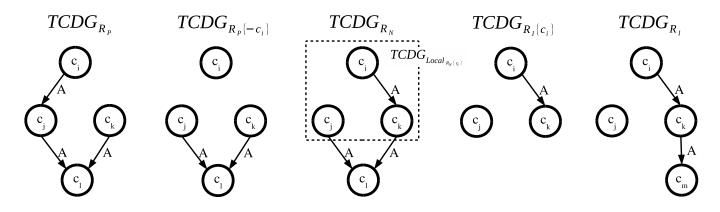
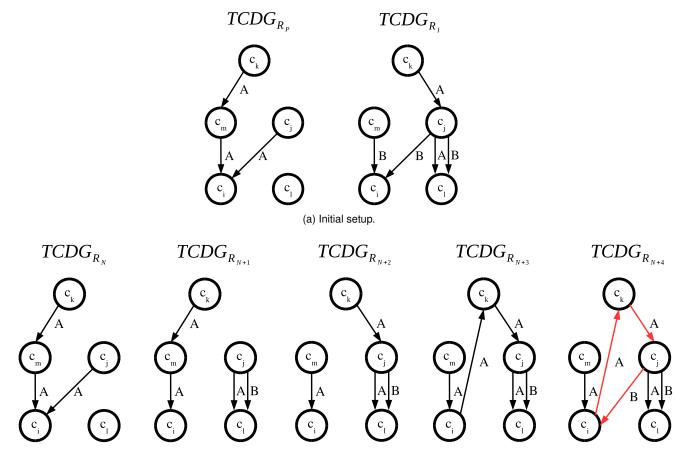
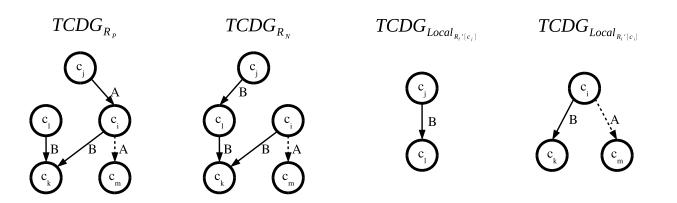


Fig. 11. Example of  $TCDG_{R_N}$  computation. Only the framed portion  $(Local_R(R_N, r))$  of the graph matches  $TCDG_{R_I}$ , while the remaining dependencies are taken from  $TCDG_{R_P}$ .

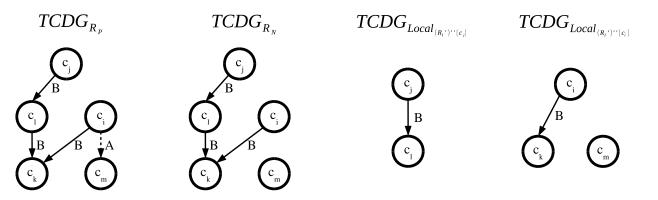


(b) A cycle arises following the reconfiguration order  $\{c_l, c_j, c_k, c_i\}$ . Channel  $c_j$  removes dependency  $(c_j, c_i, B)$  to comply with Condition 2 in  $TCDG_{R_{N+1}}$ . After  $c_i$  completes its upgrade operation,  $c_j$  restores dependency  $(c_j, c_i, B)$  resulting in  $TCDG_{R_{N+4}}$  (the dependency cycle is shown in red).

Fig. 12. Deadlock example scenario when restoring  $R_F$  from  $R''_I$  due to a previous removal by exploiting conformability through  $R''_I$  while exploiting compatibility through  $R'_I$ . Only a portion of the involved TCDGs is shown.



(a) Reached state during the RP. Dashed arrows represent extra dependencies added to  $R_I$  that do not exist in  $R_F$ . In this case, dependency  $(c_i, c_m, A)$  was added due to incoming target A into  $c_i$ .



(b) Channel  $c_j$  completes its upgrade operation. In consenquence, it removes dependency  $(c_j, c_i, A)$ , allowing for the extra dependency (dashed arrow) to be removed from both  $R_P$  and  $R_I$ .

Fig. 13. Restoring  $R_F$  from  $R'_I$  example.

#### REFERENCES

- [1] K. Bergman, S. Borkar, D. Campbell, W. Carlson, W. Dally, M. Denneau, P. Franzon, W. Harrod, K. Hill, J. Hiller et al., "Exascale computing study: Technology challenges in achieving exascale systems," Defense Advanced Research Projects Agency Information Processing Techniques Office (DARPA IPTO), Tech. Rep, vol. 15, 2008.
- [2] B. Dickov, P. M. Carpenter, M. Pericas, and E. Ayguadé, "Selftuned software-managed energy reduction in infiniband links," in 2015 IEEE 21st International Conference on Parallel and Distributed Systems (ICPADS), 2015, pp. 649–657.
- [3] C. Jin, B. R. de Supinski, D. Abramson, H. Poxon, L. DeRose, M. N. Dinh, M. Endrei, and E. R. Jessup, "A survey on software methods to improve the energy efficiency of parallel computing," *The International Journal of High Performance Computing Applications*, vol. 31, no. 6, pp. 517–549, 2017.
- [4] J. Duato, "A necessary and sufficient condition for deadlock-free adaptive routing in wormhole networks," *IEEE Transactions on Parallel and Distributed Systems*, vol. 6, no. 10, pp. 1055–1067, 1995.
- [5] W. J. Dally and C. L. Seitz, "Deadlock-free message routing in multiprocessor interconnection networks," *IEEE Transactions on Computers*, vol. C-36, no. 5, pp. 547–553, May 1987.
- [6] J. Duato, O. Lysne, R. Pang, and T. M. Pinkston, "A theory for deadlock-free dynamic network reconfiguration. part i," *IEEE Transactions on Parallel and Distributed Systems*, vol. 16, no. 5, pp. 412–427, 2005.
- [7] D. Teodosiu, J. Baxter, K. Govil, J. Chapin, M. Rosenblum, and M. Horowitz, "Hardware fault containment in scalable sharedmemory multiprocessors," in *Proceedings of the 24th annual international symposium on Computer architecture*, 1997, pp. 73–84.
- [8] M. D. Schroeder, A. D. Birrell, M. Burrows, H. Murray, R. M. Needham, T. L. Rodeheffer, E. H. Satterthwaite, and C. P. Thacker, "Autonet: A high-speed, self-configuring local area network using point-to-point links," *IEEE Journal on Selected Areas in Communications*, vol. 9, no. 8, pp. 1318–1335, 1991.
- [9] T. L. Rodeheffer and M. D. Schroeder, "Automatic reconfiguration in autonet," in *Proceedings of the thirteenth ACM symposium on Operating systems principles*, 1991, pp. 183–197.
- [10] R. Casado, A. Bermúdez, J. Duato, F. J. Quiles, and J. L. Sanchez, "A protocol for deadlock-free dynamic reconfiguration in highspeed local area networks," *IEEE Transactions on Parallel and Distributed Systems*, vol. 12, no. 2, pp. 115–132, 2001.
- [11] D. R. Avresky, N. H. Natchev, and V. Shurbanov, "Dynamic reconfiguration in high-speed computer clusters." in *Proceedings* of the 2001 IEEE International Conference on Cluster Computing (CLUSTER'01). IEEE, 2001, p. 380.
- [12] T. M. Pinkston, R. Pang, and J. Duato, "Deadlock-free dynamic reconfiguration schemes for increased network dependability," *IEEE Transactions on Parallel and Distributed Systems*, vol. 14, no. 8, pp. 780–794, 2003.
- [13] O. Lysne and J. Duato, "Fast dynamic reconfiguration in irregular networks," in *Proceedings 2000 International Conference on Parallel Processing*. IEEE, 2000, pp. 449–458.
- [14] O. Lysne, J. M. Montanana, J. Flich, J. Duato, T. M. Pinkston, and T. Skeie, "An efficient and deadlock-free network reconfiguration protocol," *IEEE Transactions on Computers*, vol. 57, no. 6, pp. 762– 779, 2008.
- [15] M. Balboni, F. Trivino, J. Flich, and D. Bertozzi, "Optimizing the overhead for network-on-chip routing reconfiguration in parallel multi-core platforms," in 2013 International Symposium on System on Chip (SoC). IEEE, 2013, pp. 1–6.
- [16] O. Lysne, T. M. Pinkston, and J. Duato, "A methodology for developing deadlock-free dynamic network reconfiguration processes. part ii," *IEEE Transactions on Parallel and Distributed Systems*, vol. 16, no. 5, pp. 428–443, 2005.
- [17] L. Schwiebert, "Deadlock-free oblivious wormhole routing with cyclic dependencies," *IEEE Transactions on Computers*, vol. 50, no. 9, pp. 865–876, 2001.
- [18] R. Parikh and V. Bertacco, "Resource conscious diagnosis and reconfiguration for noc permanent faults," *IEEE Transactions on Computers*, vol. 65, no. 7, pp. 2241–2256, 2015.
- [19] G.-M. Chiu, "The odd-even turn model for adaptive routing," *IEEE Transactions on parallel and distributed systems*, vol. 11, no. 7, pp. 729–738, 2000.
- [20] C. J. Glass and L. M. Ni, "The turn model for adaptive routing," ACM SIGARCH Computer Architecture News, vol. 20, no. 2, pp. 278– 287, 1992.

- [21] J. Zhou and Y.-C. Chung, "Tree-turn routing: an efficient deadlockfree routing algorithm for irregular networks," *The Journal of Supercomputing*, vol. 59, no. 2, pp. 882–900, 2012.
- [22] A. Mejia, J. Flich, J. Duato, S.-A. Reinemo, and T. Skeie, "Segmentbased routing: An efficient fault-tolerant routing algorithm for meshes and tori," in *Proceedings 20th IEEE International Parallel & Distributed Processing Symposium*, 2006, pp. 10–pp.